## **Wildcat Username and Password Creation**

If you already know your current password and just want to change it, skip to Step 2: Entering the Password Self-Service Portal.

## **Step 1: Generating a Temporary Password**

To get a temporary password go to <a href="https://portalapps.weber.edu/getwcid/">https://portalapps.weber.edu/getwcid/</a>

Enter your birthday and social security number in the format that is shown

## dd/mm/yyyy

No dashes or spaces in the social security number

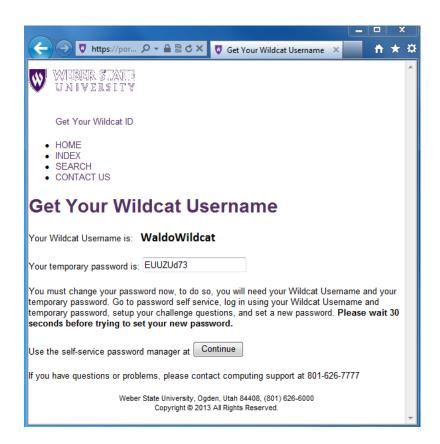


Click the *Continue* button (this process may need to be repeated a couple of times)

The next screen will provide your Wildcat Username and a temporary password.

Highlight and copy the temporary password – (highlight and then press Ctrl C to copy)

Next click the *Continue* button to proceed to the Password Self Service page at https://wildcatid.weber.edu



**Step 2: Entering the Password Self-Service Portal** 

The Password Self Service portal is located at https://wildcatid.weber.edu

At the Password Self Service login screen, enter your Wildcat Username and paste in the temporary password from the previous step – (click in the password box and press Ctrl V to paste)

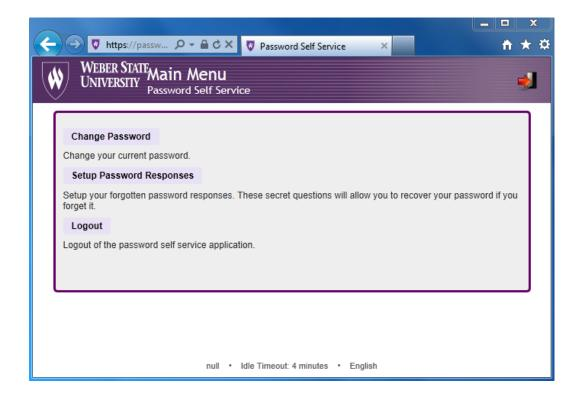
Click the *Login* button. You will now be taken into the Password Self-Service Portal.

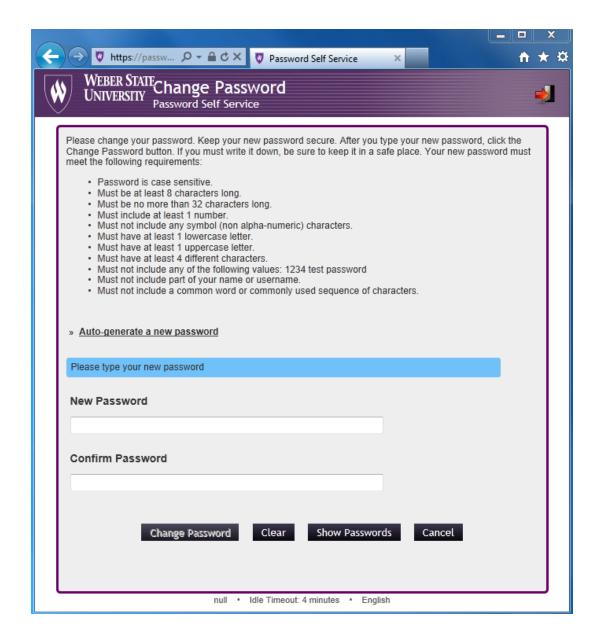


## **Step 3: Changing the Temporary Password**

To proceed with changing your temporary password to a new password of your choosing...

Click on the "Change Password" button in the top of the menu.





You will be prompted to type in a new password which meets the minimum requirements listed above in the Password Self Service Portal –(mimimum 8 characters with at least 1 uppercase, 1 lowercase, and 1 number.)

Retype the new password and click the *Change Password* button.



If the password was successfully changed; it will take you to a new page and say "Your password has been changed successfully." at the top.

\*\*Remember -- Passwords expire and need to be changed every 4 months.

Now click the "Continue Button"

\*If this is <u>not your first time</u> using *Password Self Service*; you will be sent to Weber State University's homepage where you will now be able to log in to the Portal with your **Username** and *new* **Password**...

\*\*If this <u>is your first time</u> using *Password Self Service*; you will now be prompted to create a number of challenge questions (**At least 4**) that can be used later on to reset your password in the event you ever forget it.

Make sure to use questions that you will remember; that are unlikely to change and that others would not know the answer to.